

CENTERPOINT SERIES

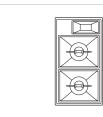
This two-way speaker system is equiped with two 15" high performance woofers and one 2" throat compression driver mounted behind our special design horn. The CP-215H2 can be used in passive and active mode, it has a high performance level and wheels for easy handling. It is surely one of the most astonishing loudspeaker system available today.

.: CP-215H2:.

TECHNICAL SPECIFICATIONS

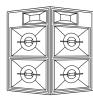


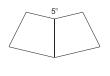
OUTLINE DRAWING











DESCRIPTIVE DATA

| Frequency range · | 47 Hz / 18.2 kHz | Material/Cabinet • | 5/8" Birch 13 ply |
|-----------------------------|---------------------------------|--------------------|-------------------|
| Sensitivity (SPL 1W @ 1m) · | LF 107 dB/HMF 109 dB | Finish · | Urethane |
| Maximum SPL · | LF 145/HMF 138 | Grille • | Perforated metal |
| RMS (W) · | P* 1800 / A* LF 2x800 / HF 200 | Connections · | - |
| Peak power (W) · | P* 3600 / A* LF 2x1600 / HF 400 | Height (In/cm) • | 50 1/8" / 127.32 |
| Impedence (Ohms) · | LF 4/MHF 8 | Width In/cm) • | 24 1/2" / 62.23 |
| Passive crossover · | 1.6 KHz | Depth (In/cm) • | 22 3/4" / 57.79 |
| Dispersion (Horiz./Vert.) · | 50° x 40° (2") | Weight (lbs/Kg) • | 161 / 73.18 |
| High frequencies · | - | Fixing points · | 8 points |
| Low frequencies · | 2 x woofer 15" | | |

SPL VS FREQUENCY